

Major Road:MARIGOLD ROADMinor Road:GLADIOLA AVEMunicipality:District of Saanich

File Name: Marigold Road And Gladiola Avenue - March 2023.xlsx

Location #: TIN001313
Count ID: 2023022

Date: March 2, 2023

Day-of-week: Thursday

Intersection Type: 4-leg Signalized: No

Weather: Scattered showers, Partly cloudy, 9°

Vehicle Classification: Car, Trucks, Pedestrian, Bikes

Time of Day	Start	End	Duration
AM	07:30	09:30	02:00
MD	ı	-	ı
PM	14:00	18:00	04:00
Total	07:30	18:00	06:00

Notes

Comments

Marigold Road And Gladiola Avenue - March 20... - TMC

Thu Mar 2, 2023

Full Length (7:30 AM-9:30 AM, 2 PM-6 PM)

All Classes (Motorcycles, Lights, Single-Unit Trucks, Articulated Trucks, Buses, Pedestrians, Bicycles on Road,

Bicycles on Crosswalk)

All Movements

ID: 1045651, Location: 48.470086, -123.398225, Site Code:

TIN001313



McElhanney

Provided by: McElhanney Kamloops 710 Laval Crescent, Kamloops, BC, V2C5P3, CA

Leg	Marigo	old Rd					Gladiol	a Ave				Marigo	old Rd					Gladiola	a Ave				\neg	
Direction	Southb						Westbo					Northb						Eastbou	ınd					
Time	R	Т	L	U	Арр	Ped*	R	T	L U	Арр	Ped*	R	T	L	U	App	Ped*	R	T	L	U A	App P	ed*	Int
2023-03-02 7:30AM	0	37	0	0	37	3	1	0	1 0	2	1	7	34	0	0	41	1	1	1	2	0	4	0	84
7:45AM	1	38	0	0	39	0	0	0	1 0	1	2	12	48	1	0	61	0	1	2	1	0	4	0	105
Hourly Total	1	75	0	0	76	3	1	0	2 0	3	3	19	82	1	0	102	1	2	3	3	0	8	0	189
8:00AM	0	41	0	0	41	0	1	0	3 0	4	16	7	57	0	0	64	2	1	0	1	0	2	0	111
8:15AM	0	55	0	0	55	0	0	0	6 0	6	10	14	87	0	0	101	2	2	1	1	0	4	0	166
8:30AM	0	59	2	0	61	0	0	0	2 0	2	4	13	81	0	0	94	0	1	1	0	0	2	0	159
8:45AM	0	51	0	0	51	0	0	0	1 0	1	0	1	42	1	0	44	0	0	1	0	0	1	0	97
Hourly Total	0	206	2	0	208	0	1	0	12 0	13	30	35	267	1	0	303	4	4	3	2	0	9	0	533
9:00AM	1	25	0	0	26	0	0	1	6 0	7	0	7	35	0	0	42	1	0	3	0	0	3	0	78
9:15AM	3	31	0	0	34	0	0	0	3 0	3	1	2	23	0	0	25	0	1	2	0	0	3	0	65
9:30AM	0	0	0	0	0	0	0	0	0 0	0	0	0	0	0	0	0	0	0	0	0	0	0	0	0
Hourly Total	4	56	0	0	60	0	0	1	9 0	10	1	9	58	0	0	67	1	1	5	0	0	6	0	143
2:00PM	0	36	0	0	36	0	0	0	4 0	4	2	1	31	1	0	33	0	0	0	0	0	0	0	73
2:15PM	1	33	1	0	35	0	0	0	2 0	2	2	5	30	1	0	36	1	1	0	0	0	1	0	74
2:30PM	0	37	0	0	37	0	0	0	7 0	7	1	9	40	1	0	50	0	0	1	0	0	1	1	95
2:45PM	1	61	0	0	62	0	0	1	5 0	6	4	5	50	0	0	55	1	2	1	1	0	4	0	127
Hourly Total	2	167	1	0	170	0	0	1	18 0		9	20	151	3	0	174	2	3	2		0	6	1	369
3:00PM	1	77	0	0	78	0	1	0	5 0	6	6	5	81	1	0	87	2	1	0	1	0	2	1	173
3:15PM	1	84	0	0	85	0	1	0	8 0	9	23	3	44	0	0	47	2	1	1	0	0	2	1	143
3:30PM	0	82	0	0	82	0	0	1	7 0	8	7	5	36	1	0	42	1	1	0	1	0	2	2	134
3:45PM	1	80	0	0	81	0	0	1	5 0	6	4	7	40		0	48	0	0	1		0	1	0	136
Hourly Total	3	323	0	0	326	0		2	25 0		40	20	201		0	224	5	3	2	2		7	4	586
4:00PM	1	86	0	0	87	1	0	0	7 0		3	3	39		0	45	0	0	1		0	2	0	141
4:15PM	1	88	0	0	89	2	2	1	7 0		0	4	33		0	38	0	0	0		0	0	1	137
4:30PM	2	89	2	0	93	1	0	1	5 0		3	7	50		0	59	0	4	0		0	5	0	163
4:45PM	2	107	1	0	110	1	0	2	10 0		2	4	36		0	42	1	1	0		0	2	0	166
Hourly Total	6	370	3	0	379	5	2	4	29 0		8	18	158		0	184	1	5	1		0	9	1	607
5:00PM	1	72	1		74	0		1	5 0		3	3	43		0	47	1	0	2		0	2	1	129
5:15PM	2	88	0	0	90	0	0	0	5 0		1	4	46		0	56	1	0	0		0	0	0	151
5:30PM	1	51	1	0	53	1	1	1	8 0		4	6	24		0	30	0	0	0		0	0	0	93
5:45PM	0	45	0	0	45	0	0	1	4 0		0	3	34		0	38	0	0	0		0	1	1	89
Hourly Total	4	256	2	_	262	1	1	3	22 0		8	16	147		0	171	2	0	2		0	3	2	462
Total	20	1453	8	0	1481	9		11	117 0		99	137	1064	24	0	1225	16	18	18		0	48	8	2889
% Approach		98.1%			- 1401		5.2%		86.7% 0%		-	_	86.9%	2.0% 0		-	-			25.0% 0		-	-	2005
% Total		50.3%					0.2%	0.4%	4.0% 0%				36.8%	0.8% 0					0.6%	0.4% 0			_	
Motorcycles	0.770	3	0	0	3		0.270	0	0 0			0	1		0	1		0	0.070		0	0	_	4
% Motorcycles		0.2%	0% (0.2%		0%	0%	0% 0%			0%		0% 0		0.1%		0%	0%	0% 0		0%	_	0.1%
Lights	20			0	1450		6	10	112 0		_	132		22		1201	_	17	16	12		45	_	2824
% Lights		97.9%							95.7% 0%			_		91.7% 0				94.4% 8		100% 0				97.8%
Single-Unit Trucks	0	17		0	17	_	0	0	3 0			3			0	10		1	0		0	1	-	31
% Single-Unit Trucks	0%				1.1%	_	0%	0%	2.6% 0%			2.2%	0.6%	4.2% 0	_	0.8%		5.6%	0%	0% 0		.1%	_	1.1%
Articulated Trucks	0	1.270		0	1	-	0	0	0 0			0		0		0.070		0	0	0		0	_	1.170
% Articulated Trucks	0%				0.1%	_	0%	0%	0% 0%		_	0%		0% 0		0%		0%	0%	0% 0		0%	_	0%
Buses	0	6		0	6	_	0 / 0	0	0 0			1	9	0		10		0	0	0		0	_	16
% Buses		0.4%			0.4%	_	0%	0%	0% 0%			0.7%				0.8%		0%	0%	0% 0		0%	_	0.6%
Bicycles on Road	0	4	0	0	4	-	1	1	2 0			1	1		0	3		0	2	0		2	_	13
% Bicycles on Road	_	0.3%			0.3%	_	14.3%		1.7% 0%		_	0.7%							11.1%	0% 0			_	0.4%
Pedestrians	-	-		-	-	7		-			93		-		-	-	15	-				-	8	3,470
% Pedestrians	_			_		77.8%	-				93.9%	-			-	_ (93.8%	_			-	- 10	-	
Bicycles on Crosswalk	<u> </u>			-		2	_				6	<u> </u>			-		1	_			_	- 10	0	
% Bicycles on Crosswalk	-			_		22.2%	-				6.1%	_					6.3%	-					0%	
70 Dicycles oil ClossWdlk						,_ /0					O.1 /0						0.070				-		J / U	

^{*}Pedestrians and Bicycles on Crosswalk. L: Left, R: Right, T: Thru, U: U-Turn

Marigold Road And Gladiola Avenue - March 20... - TMC

Thu Mar 2, 2023

Full Length (7:30 AM-9:30 AM, 2 PM-6 PM) All Classes (Motorcycles, Lights, Single-Unit Trucks, Articulated Trucks, Buses, Pedestrians, Bicycles on Road, Bicycles on Crosswalk) All Movements

ID: 1045651, Location: 48.470086, -123.398225,

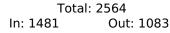
Site Code: TIN001313

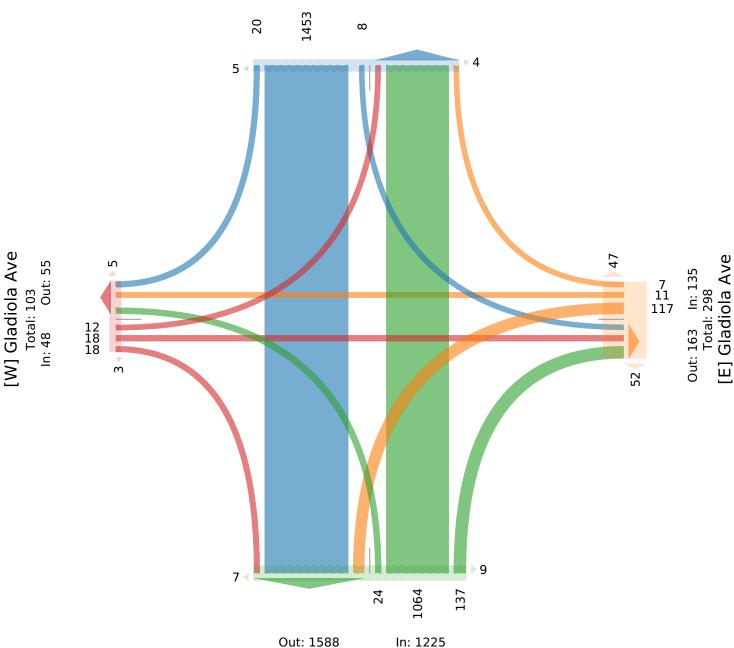


McElhanney

Provided by: McElhanney Kamloops 710 Laval Crescent, Kamloops, BC, V2C5P3, CA

[N] Marigold Rd





Total: 2813

[S] Marigold Rd

Marigold Road And Gladiola Avenue - March 20...

- TMC

Thu Mar 2, 2023 AM Peak (7:45 AM - 8:45 AM) All Classes (Motorcycles, Lights, Single-Unit Trucks, Articulated Trucks, Buses, Pedestrians, Bicycles on Road, Bicycles on Crosswalk)

All Movements

ID: 1045651, Location: 48.470086, -123.398225, Site

Code: TIN001313



McElhanney

Provided by: McElhanney Kamloops 710 Laval Crescent, Kamloops, BC, V2C5P3, CA

Lag	Mania	ות גו.					Gladio	1. A					Maniaa	רט רו					Gladiol	ο Δ				—	
"	Marigo Southb						Westbo						Marigo Northb						Eastbou						l
						n 1.6						D 10						D 10							-
Time	R	T		U	App		R			U	App		R	T		U		Ped*	R	Т			App P		_
2023-03-02 7:45AM	1	38	0		39	0	_ <u> </u>	0		0	1	2	12	48		0	61	0	-	2	1		4	0	105
8:00AM	0	41	0		41	0			3		4	16	7	57	0	0	64	2	1	0	1		2	0	111
8:15AM	0	55	0	0	55	0	0	0	6	0	6	10	14	87	0	0	101	2	2	1	1	0	4	0	166
8:30AM	0	59	2	0	61	0	0	0	2	0	2	4	13	81	0	0	94	0	1	1	0	0	2	0	159
Total	1	193	2	0	196	0	1	0	12	0	13	32	46	273	1	0	320	4	5	4	3	0	12	0	541
% Approach	0.5%	98.5%	1.0%	0%	-	-	7.7%	0%	92.3%	0%	-	-	14.4%	85.3%	0.3%	0%	-	-	41.7%	33.3%	25.0%	0%	-	-	
% Total	0.2%	35.7%	0.4%	0% 3	36.2%	-	0.2%	0%	2.2%	0%	2.4%	-	8.5%	50.5%	0.2%	0% !	59.1%	-	0.9%	0.7%	0.6%	0%	2.2%	-	
PHF	0.250	0.828	0.250	-	0.813	-	0.250	-	0.500	- 1	0.542	-	0.821	0.782	0.250	-	0.790	-	0.625	0.500	0.750	- ().750	-	0.812
Motorcycles	0	0	0	0	0	-	0	0	0	0	0	-	0	0	0	0	0	-	0	0	0	0	0	-	(
% Motorcycles	0%	0%	0%	0%	0%	-	0%	0%	0%	0%	0%	-	0%	0%	0%	0%	0%	-	0%	0%	0%	0%	0%	-	0%
Lights	1	186	2	0	189	-	1	0	12	0	13	-	43	271	1	0	315	-	5	4	3	0	12	-	529
% Lights	100%	96.4%	100%	0% 9	96.4%	-	100%	0%	100%	0%	100%	-	93.5%	99.3%	100%	0% 9	98.4%	-	100%	100%	100%	0% 1	100%	_	97.8%
Single-Unit Trucks	0	4	0	0	4	-	0	0	0	0	0	-	2	0	0	0	2	-	0	0	0	0	0	_	(
% Single-Unit Trucks	0%	2.1%	0%	0%	2.0%	-	0%	0%	0%	0%	0%	-	4.3%	0%	0%	0%	0.6%	-	0%	0%	0%	0%	0%	-	1.1%
Articulated Trucks	0	0	0	0	0	-	0	0	0	0	0	-	0	0	0	0	0	-	0	0	0	0	0	_	(
% Articulated Trucks	0%	0%	0%	0%	0%	-	0%	0%	0%	0%	0%	-	0%	0%	0%	0%	0%	-	0%	0%	0%	0%	0%	_	0%
Buses	0	2	0	0	2	-	0	0	0	0	0	-	1	1	0	0	2	-	0	0	0	0	0	-	
% Buses	0%	1.0%	0%	0%	1.0%	-	0%	0%	0%	0%	0%	-	2.2%	0.4%	0%	0%	0.6%	-	0%	0%	0%	0%	0%	_	0.7%
Bicycles on Road	0	1	0	0	1	-	0	0	0	0	0	-	0	1	0	0	1	-	0	0	0	0	0	_	
% Bicycles on Road	0%	0.5%	0%	0%	0.5%	-	0%	0%	0%	0%	0%	-	0%	0.4%	0%	0%	0.3%	-	0%	0%	0%	0%	0%	-	0.4%
Pedestrians	-	-	-	-	-	0	-	-	-	-	-	30	-	-	-	-	-	4	-	-	-	-	-	0	
% Pedestrians	-	-	-	-	-	-	-	-	-	-	- 9	93.8%	-	-	-	-	-	100%	-	-	-	-	-	_	
Bicycles on Crosswalk	-	-	-	-	-	0	-	-	-	-	-	2	-	-	-	-	-	0	-	-	-	-	-	0	
% Bicycles on Crosswalk	_	_	_	_	_	_	-	_	_	_	_	6.3%	_	_		_		0%	_	_	_	_	_	一	

^{*}Pedestrians and Bicycles on Crosswalk. L: Left, R: Right, T: Thru, U: U-Turn

Marigold Road And Gladiola Avenue - March

20... - TMC Thu Mar 2, 2023

AM Peak (7:45 AM - 8:45 AM)

All Classes (Motorcycles, Lights, Single-Unit Trucks, Articulated Trucks, Buses, Pedestrians, Bicycles on Road, Bicycles on Crosswalk)

All Movements

[W] Gladiola Ave

Total: 14 12 Out: 2

In: 12

ID: 1045651, Location: 48.470086, -123.398225,

Site Code: TIN001313



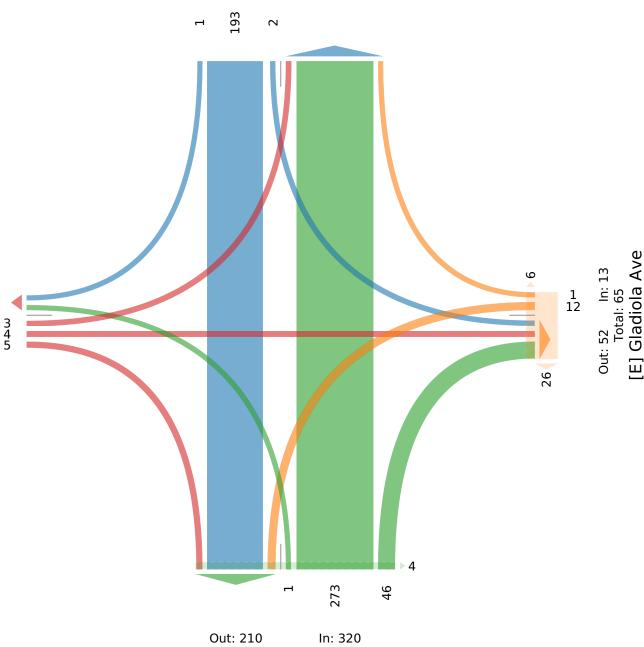
McElhanney

Provided by: McElhanney Kamloops 710 Laval Crescent, Kamloops, BC, V2C5P3, CA

[N] Marigold Rd

Total: 473

In: 196 Out: 277



Total: 530

[S] Marigold Rd

Marigold Road And Gladiola Avenue - March 20... - TMC

Thu Mar 2, 2023

PM Peak (4:30 PM - 5:30 PM) - Overall Peak Hour All Classes (Motorcycles, Lights, Single-Unit Trucks, Articulated Trucks, Buses, Pedestrians, Bicycles on Road, Bicycles on Crosswalk)

All Movements

ID: 1045651, Location: 48.470086, -123.398225, Site Code:

TIN001313



McElhanney

Provided by: McElhanney Kamloops 710 Laval Crescent, Kamloops, BC, V2C5P3, CA

Leg	Marigo	old Rd					Gla	diola A	ve				Marigo	old Rd					Gladiol	a Ave					
Direction	Southb	ound					Wes	stbound					Northb	ound					Eastbou	ınd					
Time	R	T	L	U	App	Ped*	R	T	L	U	App	Ped*	R	T	L	U	App	Ped*	R	T	L	U	App	Ped*	Int
2023-03-02 4:30PM	2	89	2	0	93	1	0	1	5	0	6	3	7	50	2	0	59	0	4	0	1	0	5	0	163
4:45PM	2	107	1	0	110	1	0	2	10	0	12	2	4	36	2	0	42	1	1	0	1	0	2	0	166
5:00PM	1	72	1	0	74	0	0	1	5	0	6	3	3	43	1	0	47	1	0	2	0	0	2	1	129
5:15PM	2	88	0	0	90	0	0	0	5	0	5	1	4	46	6	0	56	1	0	0	0	0	0	0	151
Total	7	356	4	0	367	2	0	4	25	0	29	9	18	175	11	0	204	3	5	2	2	0	9	1	609
% Approach	1.9%	97.0%	1.1%	0%	-	-	0%	13.8%	86.2%	0%	-	-	8.8%	85.8%	5.4%	0%	-	-	55.6%	22.2%	22.2%	0%	-	-	
% Total	1.1%	58.5%	0.7%	0% 6	60.3%	-	0%	0.7%	4.1%	0%	4.8%	-	3.0%	28.7%	1.8%	0% 3	33.5%	-	0.8%	0.3%	0.3%	0%	1.5%	-	
PHF	0.875	0.829	0.500	-	0.832	-	-	0.750	0.667	-	0.675	-	0.643	0.875	0.458	-	0.864	-	0.313	0.250	0.500	-	0.450	-	0.924
Motorcycles	0	0	0	0	0	-	0	0	0	0	0	-	0	0	0	0	0	-	0	0	0	0	0	-	(
% Motorcycles	0%	0%	0%	0%	0%	-	0%	0%	0%	0%	0%	-	0%	0%	0%	0%	0%	-	0%	0%	0%	0%	0%	-	0%
Lights	7	354	4	0	365	-	0	3	24	0	27	-	18	174	11	0	203	-	4	2	2	0	8	-	603
% Lights	100%	99.4%	100%	0% 9	99.5%	-	0%	75.0%	96.0%	0% 9	93.1%	-	100%	99.4%	100%	0% 9	9.5%	-	80.0%	100%	100%	0% 8	38.9%	-	99.0%
Single-Unit Trucks	0	1	0	0	1	-	0	0	0	0	0	-	0	0	0	0	0	-	1	0	0	0	1	-	2
% Single-Unit Trucks	0%	0.3%	0%	0%	0.3%	-	0%	0%	0%	0%	0%	-	0%	0%	0%	0%	0%	-	20.0%	0%	0%	0% 1	11.1%	-	0.3%
Articulated Trucks	0	0	0	0	0	-	0	0	0	0	0	-	0	0	0	0	0	-	0	0	0	0	0	-	(
% Articulated Trucks	0%	0%	0%	0%	0%	-	0%	0%	0%	0%	0%	-	0%	0%	0%	0%	0%	-	0%	0%	0%	0%	0%	-	0%
Buses	0	0	0	0	0	-	0	0	0	0	0	-	0	1	0	0	1	-	0	0	0	0	0	-	
% Buses	0%	0%	0%	0%	0%	-	0%	0%	0%	0%	0%	-	0%	0.6%	0%	0%	0.5%	-	0%	0%	0%	0%	0%	-	0.2%
Bicycles on Road	0	1	0	0	1	-	0	1	1	0	2	-	0	0	0	0	0	-	0	0	0	0	0	-	3
% Bicycles on Road	0%	0.3%	0%	0%	0.3%	-	0%	25.0%	4.0%	0%	6.9%	-	0%	0%	0%	0%	0%	-	0%	0%	0%	0%	0%	-	0.5%
Pedestrians	-	-	-	-	-	1	-	-	-	-	-	8	-	-	-	-	-	2	-	-	-	-	-	1	
% Pedestrians	-	-	-	-	-	50.0%	-	-	-	-	- 8	88.9%	-	-	-	-	- (66.7%	-	-	-	-	- 1	.00%	
Bicycles on Crosswalk	-	-	-	-	-	1	-	-	-	-	-	1	-	-	-	-	-	1	-	-	-	-	-	0	
% Bicycles on Crosswalk	-	-	-	-	-	50.0%	-	-	-	-	-	11.1%	-	-	-	-	- (33.3%	-	-	-	-	-	0%	

^{*}Pedestrians and Bicycles on Crosswalk. L: Left, R: Right, T: Thru, U: U-Turn

Marigold Road And Gladiola Avenue - March 20... - TMC

Thu Mar 2, 2023

PM Peak (4:30 PM - 5:30 PM) - Overall Peak Hour All Classes (Motorcycles, Lights, Single-Unit Trucks, Articulated Trucks, Buses, Pedestrians, Bicycles on Road, Bicycles on Crosswalk) All Movements

ID: 1045651, Location: 48.470086, -123.398225,

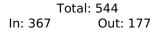
Site Code: TIN001313

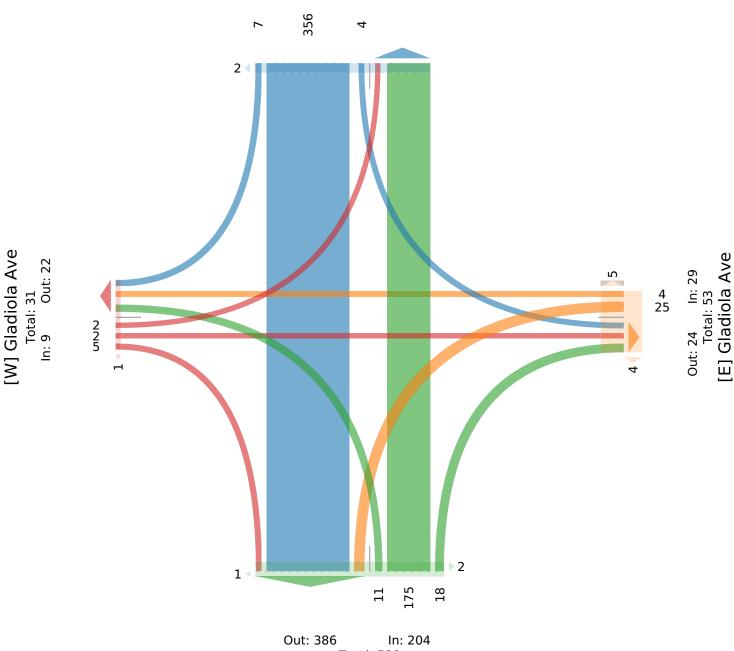


McElhanney

Provided by: McElhanney Kamloops 710 Laval Crescent, Kamloops, BC, V2C5P3, CA







Out: 386 In: 204
Total: 590
[S] Marigold Rd